

Inductive Sensors
BES Q40KFU-PSC15A-S04G-W01
40 x 40 x 62
normally-open
Sn=15mm
shielded

Factor 1, magnetic field immune, weld immune, ceramic coated

Common Data

Mounting in steel shielded Rated operating distance Sn 15mm Assured operating distance Sa 0...11,9mm Repeatability R ≤ 5% Hysteresis ≤ 15% Power indication yes Function indication yes Ambient temperature range -25...+70°C Polution Degree 3

Time delay before availability ≤ 30ms

Particular characteristics Factor 1, magnetic field immune,

weld immune, ceramic coated

Mechanical Data

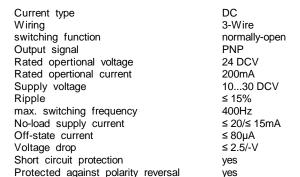
Measurements BxHxT or DxT 40 x 40 x 62mm
Housing material PBT (partly coated)
Material of sensing face ceramic coated
Degree of protection IP67IP

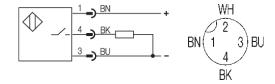
Connection Connector S4 (M12)

Schock: Halfsinus, 30 gn, 11ms

Vibration: 55 Hz, 1mm Amplitude, 3 x 30 Minutes

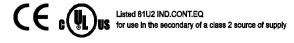
Electrical Data





Remarks

Magneticfield Immune up to 100 kA/m, Sn: reduced by the coating thickness of 0,3mm



Utilization categories DC 13
Insulation class II

Datasheet number:

Definitions see general catalog. If not otherwise noted, ratings according to IEC 60947-5-2 (DIN EN60947-5-2)

Balluff GmbH Schurwaldstrasse 9 73765 Neuhausen a.d.F. Phone (07158) 173-0 Fax (07158) 5010

